Hydraulically pilot operated check valves allow free flow from A to B. The counter-flow direction is blocked.

When pressure is applied to control port X, the ring chamber flow from B to A is released. The pilot control ratio is 6:1.

#### **Function**

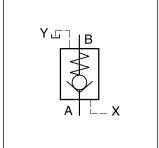
When no pressure is applied to the X-port, the flow from B to A is blocked, because the pressure in B is also effective on top of the poppet.

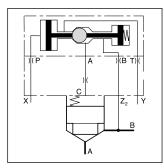
Pressurizing the X-port relieves the area on top of the poppet to the drain port and allows flow from B to A. The seat design of the SVLB valve series provides leak-free separation of port A and B in the closed position.

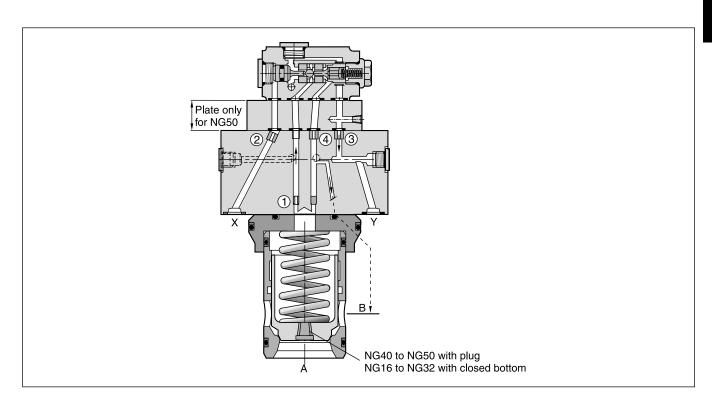
### **Features**

- · Pilot operated check valve
- Cavity and mounting pattern acc. to ISO 7368
- · Dampening poppet optional
- 5 sizes NG16 to NG50





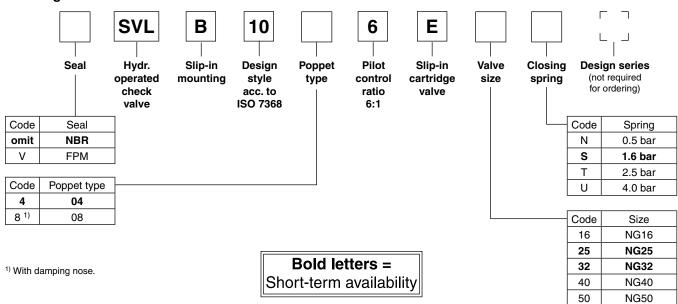






# **Ordering Code / Characteristics**

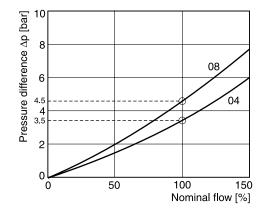
## **Ordering code**



#### **Technical data**

General								
Nominal size			NG16	NG25	NG32	NG40	NG50	
Interface			Slip-in mounting acc. ISO 7368					
Mounting position			unrestricted					
Ambient temperature [°C]			-20+60					
MTTF <sub>D</sub> value [years]			75					
Weight [kg]			2.3	3.2	4.6	7.8	12.0	
Hydraulics								
Max. operating pressure [bar]		350						
Nominal flow [l/min]		250	450	900	1300	1800		
Fluid			Hydraulic oil according to DIN 51524					
Fluid temperature [C°]			-20+70 (NBR: -25+70)					
Viscosity,	permitted recommended	[cSt] / [mm²/s] [cSt] / [mm²/s]						
Filtration			ISO 4406 (1999); 18/16/13					

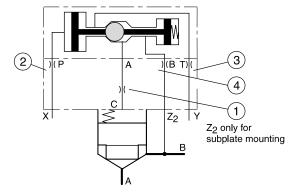
## ∆p/Q flow curve



Poppet type 04, 08, without spring.

All characteristic curves measured with HLP46 at 50 °C.

#### Standard orifices

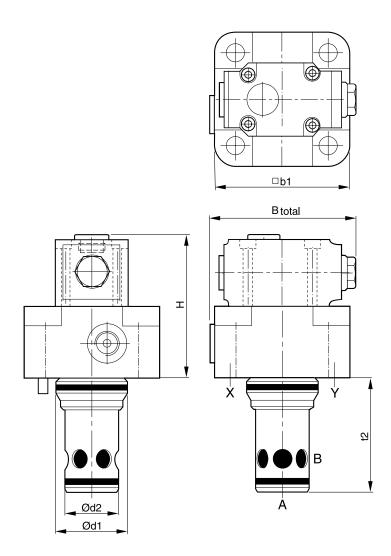


Pos.	E16	E25	E32	E40	E50
1	open (M5)	open (M5)	open (M5)	open (M5)	open (M6)
2	Ø1.2 (M5)	Ø1.2 (M6)	Ø1.2 (M6)	Ø1.2 (M6)	Ø1.2 (M8)
3	open (M5)	open (M6)	open (M6)	open (M6)	open (M8)
4	Ø1.0 (M5)	Ø1.2 (M5)	Ø1.3 (M5)	Ø1.5 (M6)	Ø2.0 (M6)

SVLB UK.INDD CM 08.02.18



# **Dimensions**





Size	16	25	32	40	50
Н	84	88	93	103	138
b1	79*	85	102	125	140
d1 <sup>H7</sup>	32	45	60	75	90
d2 <sup>H7</sup>	25	34	45	55	68
t2 <sup>+0.1</sup>	56	72	85	105	122
Bges.	99	94	103	133	148

NG	Kit	即引 ISO 4762-12.9	5	◯ Kit	
			[Nm]	NBR	FPM
16	BK441	4x M8x50	31.8	SK-SVLB10E16	SK-SVLB10E16V
25	BK391	4x M12x50	108	SK-SVLB10E25	SK-SVLB10E25V
32	BK415	4x M16x55	264	SK-SVLB10E32	SK-SVLB10E32V
40	BK416	4x M20x70	517	SK-SVLB10E40	SK-SVLB10E40V
50	BK417	4x M20x75	517	SK-SVLB10E50	SK-SVLB10E50V

<sup>\*</sup> Width 65 mm.

SVLB UK.INDD CM 08.02.18

